



Market Call: For Better or Worse?

May 27, 2020

Agenda

- Some better long-term returns
- Asset allocation matters
- What to watch
- Olympian lessons for your financial plan
- Mobile data and what it can tell us
- Why technology continues to lead the way
- Q&A





Asset Allocation in the Current Market Environment

Presented by: Annette Hellmer

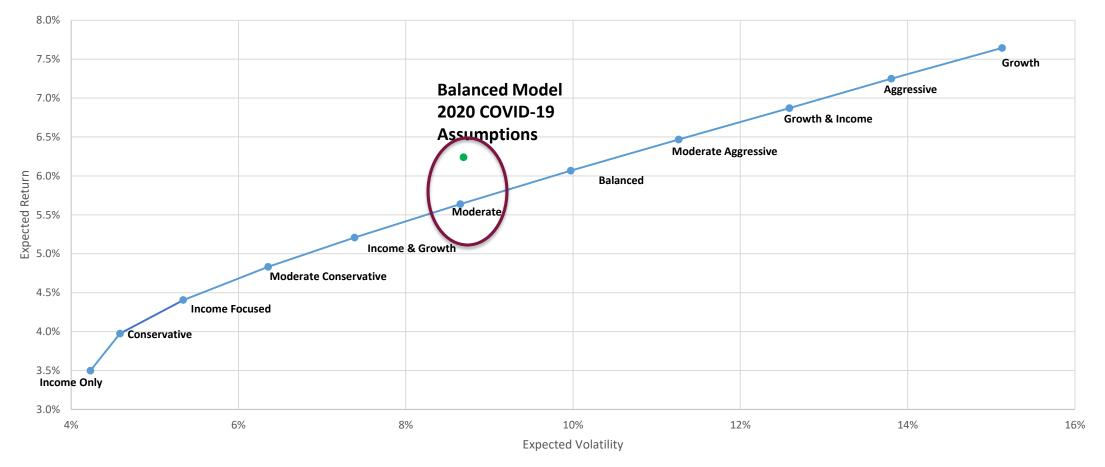
Change in Long-Term Return Assumptions

ASSET CLASS	JP Morgan 2019 Assumptions	JP Morgan 2020 Assumptions	JPM 2020 COVID-19 Update	Difference
Inter-Term Govt Bond	3.31%	2.76%	2.26%	-0.50%
High Yield Bonds	5.82%	5.52%	7.21%	1.69%
Large Cap U.S. Stocks	6.03%	6.55%	8.14%	1.59%
Small Cap U.S. Stocks	7.47%	8.12%	8.81%	0.69%
International Stocks	7.94%	8.48%	10.46%	1.98%
Commodities/Natural Resources	3.50%	3.73%	5.71%	1.98%
Hedge Funds	4.06%	4.76%	5.26%	0.50%
REITS	7.35%	7.09%	9.07%	1.98%

Source: JP Morgan Long-Term Capital Market Assumptions



Long-Term Asset Allocation



For illustrative purposes only. Expected return and risk figures are based on forward-looking, long-term capital market assumptions and the current characteristics of Johnson Financial Group model portfolios. Actual client results may vary significantly from the information presented herein. Return information does not take into consideration fees, including Johnson Financial Group advisory fees, which reduce portfolio returns. The performance information shown here is not a guarantee and may be subject to change without notice to you.



Capital Allocation– What are We Watching?

- COVID 19
 - » Trends in new infections
 - » Progress on Therapeutics & Vaccine
 - » Potential "Second Wave"
- Economy
 - » Pace of Re-opening of US and global economies
 - » Continued government Stimulus
 - » Consumer and Business Confidence
 - » Employment
- Politics
 - » 2020 U.S. Election
 - » Tensions with China
- Valuations
 - » What expectations are reflected in asset prices?
 - » How can we take advantage of market volatility?





What Can Olympic Athletes Teach Us About Planning?

Presented by: Joe Maier

What the 1980 US Hockey Team Teaches Us About Loss Aversion



Photo Source: axios.com

What Hope Solo Teaches Us About Action Bias



What Michelle Kwan Teaches Us About Intrinsic vs Extrinsic Reward...and Happiness




Photo Source: racked.com

What Michael Phelps Teaches Us About the Power of Negative Thinking

So What Does This Teach Us About Our Planning?

- Understand the Emotional Pain of Economic Loss
- Only do something when doing something gets you closer to your goals
- Use your assets and income to accomplish YOUR wishes, hopes, dreams and desires
- Build a plan that anticipates hard times...and still works

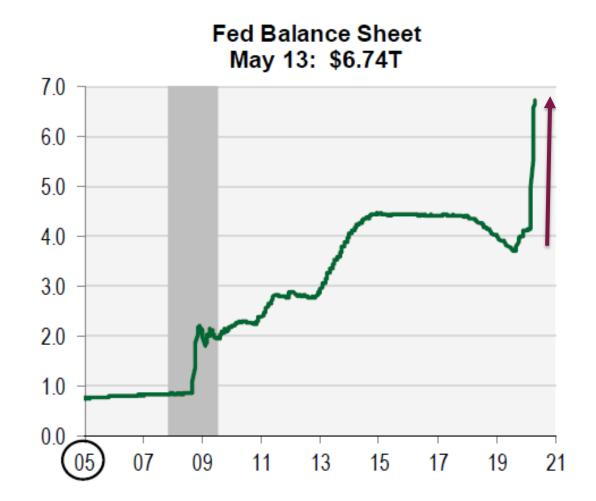




Mobile Data and Economy

Presented by: Brian Andrew

Financial Asset Support



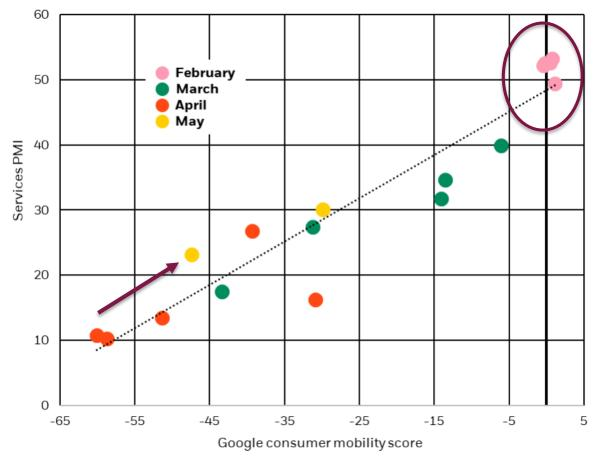
Source: Cornerstone Macro, Federal Reserve Bank



Where Are We?

Measuring mobility

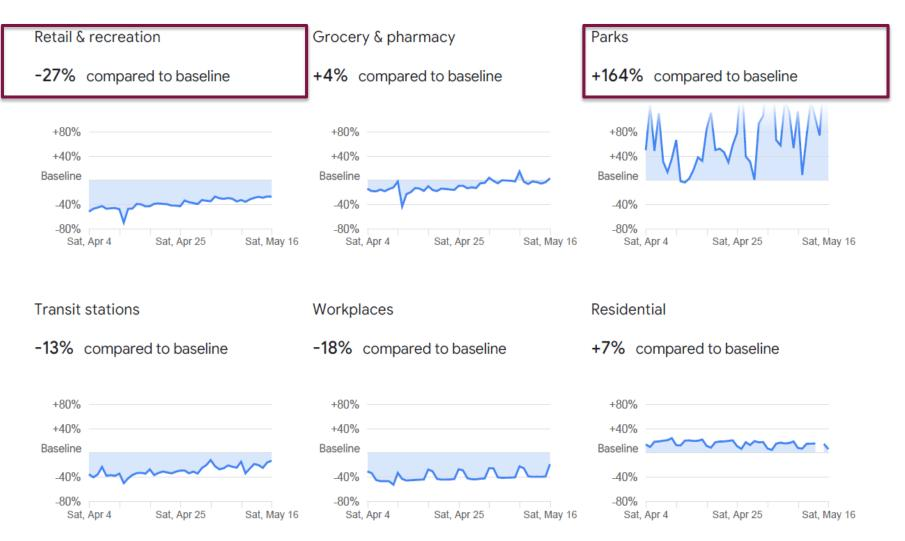
Google mobility data and developed market services PMIs, February to May 2020



Source: BlackRock, Google, Institute of Supply Management



Where Are We In Wisconsin?

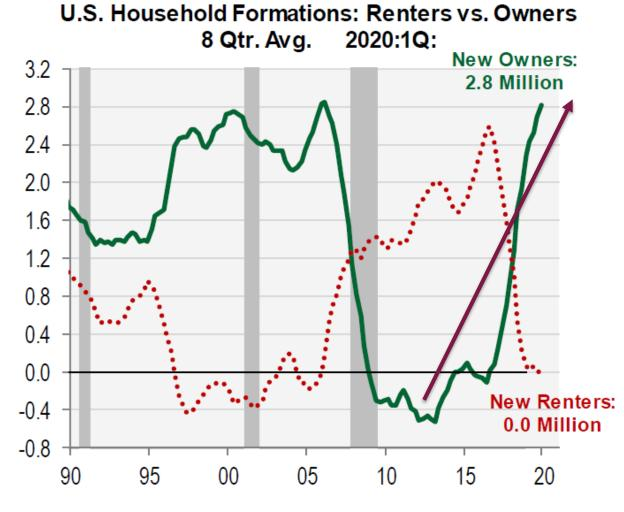


Source: BlackRock, Google, Institute of Supply Management



Don't Forget!

Long-term the next generation will create more growth

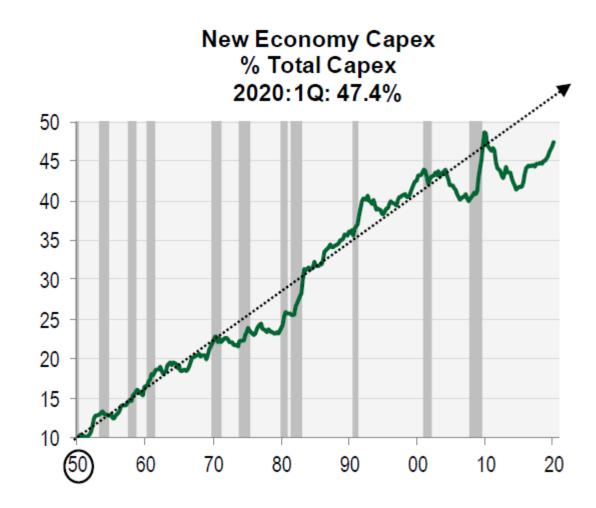


Source: Cornerstone Macro



Investing In Technology

Why tech is leading the market!



Source: Cornerstone Macro



Stay Informed

Visit our website to learn more...

- » Stay up to date on the latest market conditions and planning insights
 - <u>www.johnsonfinancialgroup.com/resources/insights</u>
- » Stay up to date on how we are responding to the COVID-19 pandemic:
 - For individuals <u>www.johnsonfinancialgroup.com/covid-19</u>
 - For businesses <u>www.johnsonfinancialgroup.com/business-covid-19-coronavirus/</u>



Disclosures

This content is for informational purposes only and is not to be taken as advice or a recommendation to buy or sell any investment. Forecasts, figures, opinions or statements of market trends are subject to change without prior notice. All information presented is considered accurate at the time of publication but no warranty of accuracy is given and no liability with respect to any error or omission is accepted. Charts and graphs, in and of themselves, should not be used as a basis for investment decisions. Past performance is not a guarantee of future results.

Johnson Financial Group is a privately-held financial services company and marketing name for its subsidiaries Johnson Bank, Johnson Wealth, and Johnson Insurance. Johnson Financial Group and its subsidiaries do not provide legal or tax advice.

